VIKING PRODUCT MANUAL

PI-1A
Telecom Paging
Interface
April 15, 2021

Interface Your Paging System with Nearly Any Phone System!

Viking's Telecom Paging Interface allows you to provide paging from nearly any phone system instead of from a microphone. You can also provide background music and electronic night bell over the audio system.

The **PI-1A** features a built-in voice activated (VOX) relay which provides DPDT contacts for muting background music during paging. The relay is also activated by AC ring for providing electronic night bell. These contacts are necessary when interfacing with systems such as Panasonic, South Western Bell, Intertel, etc., which do not provide a paging contact closure.

In the event a paging port is not available, the **PI-1A** can provide talk battery to allow connection of the public address system to an unused line/trunk input on the phone system.



- · Floating 600 ohm output
- Selectable 22V DC talk battery for interfacing with unused phone system line input / trunk ports
- · Paging port interface
- · Ringing analog line input for night bell
- · Contact closure input for night bell
- DPDT normally open and normally closed VOX activated contacts for cutting out background music
- Adjustable VOX contact time-out
- Adjustable VOX trigger sensitivity
- · Adjustable ring volume
- Adjustable ring pitch
- Wall mount housing, (2) #6 x ¾ panhead screws included

www.VikingElectronics.com Information: 715-386-8861



The electronic night bell feature is activated by a standard ringing analog PABX/KSU station circuit or by a common audible contact closure provided by an electronic key system. The ring pitch and volume are adjustable allowing you to differentiate between multiple ringing lines.

Applications

- Integrate your public address system with nearly any phone system
- · Cut out background music during paging
- Electronic night bell from ringing line or contact closure

Note: The **PI-1A** is not compatible with ring trip paging applications. See Viking models **FXI-1A** (DOD 494), **PA-15** (DOD 486), or **RAD-1A** (DOD 410).

Specifications

Power: 120V AC/12V DC 500mA, UL listed adapter provided

Dimensions: 4.38" x 2.97" x 1.38" (111mm x 76mm x 36mm)

Shipping Weight: 1.06 lbs (0.48 kg)

Environmental: 32°F to 90°F (0°C to 32°C) with 5% to 95% non-condensing humidity

Relay Contacts: 30V DC@1A, 110V DC@0.3A, 125V AC @ 0.5A

Maximum Ring Output: 0.5V AC RMS no load, 0.4V AC RMS @ 600 ohms

VOX Minimum Audio Signal to Activate Relay: At 1KHz with VOX sensitivity POT set to minimum: -17dbm, with POT set to maximum: -37dbm

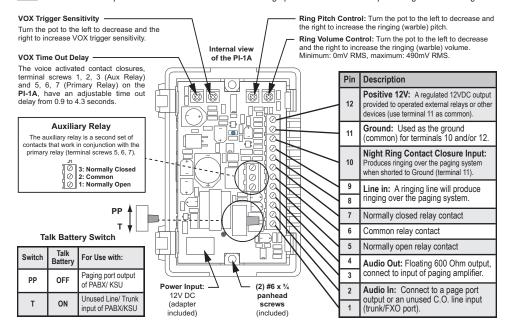
VOX Time Out Delay: 0.9 second minimum and 4.3 second maximum

Talk Battery: 22V DC

Features Overview



IMPORTANT: Electronic devices are susceptible to lightning and power station electrical surges from both the AC outlet and the telephone line. It is recommended that a surge protector be installed to protect against such surges.

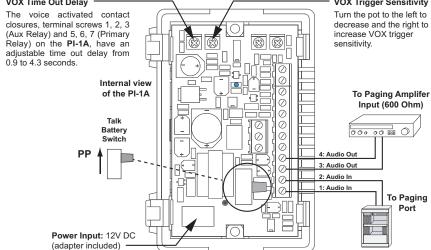


Installation and Programming

A. Paging

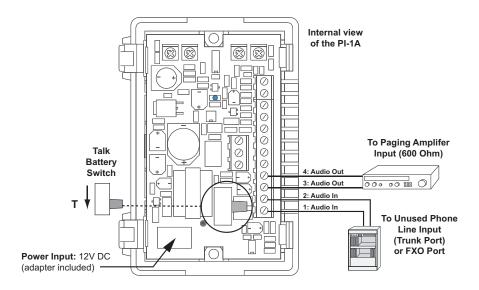
1. Paging Port

Step 1.	Move the Talk Battery Switch to the PP position.	Important: The VOX trigger sensitivity should not need adjusting unless: the PI-1A is disconnecting in the middle of a page (turn clockwise to increase sensitivity if this happens) or the PI-1A is not disconnecting on periods of silence longer than the VOX time out delay (turn counter clockwise to decrease sensitivity if this happens).	
Step 2.	Connect terminals 1 & 2 to the paging port.		
Step 3.	Connect terminals 3 & 4 to line level input on amplifier.		
The vo	ne Out Delay ice activated contact	VOX Trigger Sensitivity Turn the pot to the left to	



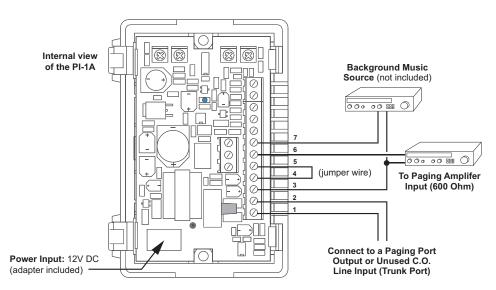
2. Trunk / FXO Port

Step 1	Move the Talk Battery Switch to the T position.	
Step 2	Connect terminals 1 & 2 to the trunk/FXO port.	
Step 3	Connect terminals 3 & 4 to a line level input on your amplifier.	



B. Adding Background Music to Your Paging System in All Page Modes

Step	1.	Connect a background music source to terminals 3 & 7.	
Step	2.	Connect a jumper wire between terminals 4 & 5.	
Step	3.	Connect a line level input on your amplifier to terminals 3 & 6.	



C. Loud Ringing / Night Bell

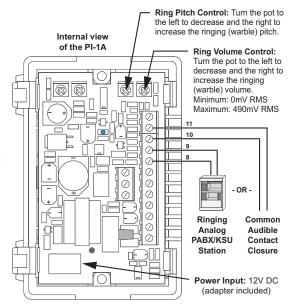
1. Ringing Analog Line

Step 1.	Connect terminals 8 & 9 to a ringing line, FXS or analog PABX station.	
Step 2.	Adjust the Ring Pitch Control as desired.	
Step 3.	Adjust the Ring Volume Control as desired.	

2. Dry Contact (Common Audible) Closure from Phone System

Step 1.	Connect terminals 10 & 11 to the common audible dry contact closure.
Step 2.	Adjust the Ring Pitch Control as desired.
Step 3.	Adjust the Ring Volume Control as desired.

Note: Either method may be used.



Warranty

IF YOU HAVE A PROBLEM WITH A VIKING PRODUCT, CONTACT VIKING TECHNICAL SUPPORT AT: 715-386-8666

Our Technical Support Department is available for assistance Monday through Friday 8:00am - 5:00pm central time. Before you call, please:

- 1. Know the model number, the serial number and what software version you have (see serial label).
- Have the Product Manual in front of you.
- Have the Product Manual i
 It is best if you are on site.

RETURNING PRODUCT FOR REPAIR

This procedure is for equipment that needs repair:

- Customer must contact Vilinia's Technical Support Department at 715-386-8666 to obtain a Return Authorization (RA) number. The customer MUST have a complete description of the problem, with information regarding the defect, such as options set, conditions, symptoms, methods to duplicate problem, frequency of failure, etc.
- 2. Packing: Return equipment in original box or in proper packing so that damage will not occur while in transit The original product boxes are not designed for shipping - an overpack box is required to prevent damage in the origins product occase are not usegate or of shipping. As in Veripeca on a feetinger or prefer in Change in Internal, Static sensitive equipment such as a circuit load should be in an anti-static bag, sandwiched between foam and individually boxed. All equipment should be wrapped to avoid packing material lodging in or stoking to the equipment. Include ALL parts off the equipment. C.O.D. or freight collect shipments cannot be accepted. VIKING ELECTRONICS Ship cartons prepaid to:

1531 INDUSTRIAL STREET HUDSON, WI 54016

3. Return shipping address: Include your return shipping address inside the box. We cannot ship to a PO Box. 4. RA number on carton: In large printing, write the RA number on the outside of each carton being returned.

RETURNING PRODUCT FOR EXCHANGE

This procedure is for equipment that has failed out-of-box (within 10 days of purchase):

- Customer must contact Viking's Technical Support at 715-386-8666 to determine possible causes for the problem. The customer MUST be able to step through recommended tests for diagnosis.
- If the Technical Support Product Specialist determines that the equipment is defective based on the customer's input and troubleshooting, a Return Authorization (RA) number will be issued. This number is valid for fourteen (14) calendar days from the date of issue.
- After obtaining the RA number, return the approved equipment to your distributor. Please reference the RA number on the paperwork being shipped back with the unit(s), and also the outside of the shipping box. The original product boxes are not designed for shipping - an overpack box is required to prevent damage in transit. Once your distributor receives the package, they will replace the product over the counter at no charge. The distributor will then return the product to Viking using the same RA number.
- 4. The distributor will NOT exchange this product without first obtaining the RA number from you. If you haven't followed the steps listed in 1, 2 and 3 above, be aware that you will have to pay a

TWO YEAR LIMITED WARRANTY

Viking warrants its products to be free from defects in the workmanship or materials, under normal use and service, for a period of two years from the date of purchase from any authorized Viking distributor. If at any time during the warranty period, the product is deemed defective or malfunctions, return the product to Viking Electronics, Inc., 1531 Industrial Street, Hudson, WI., 54016. Customer must contact Viking's Technical Support Department at 715-386-8666 to obtain a Return Authorization (R.A.) number.

This warranty does not cover any damage to the product due to lightning, over voltage, under voltage, accident, misuse, abuse, negligence or any damage caused by use of the product by the purchaser or others. This warranty does not cover non-EWP products that have been exposed to wet or corrosive environments. This warranty does not cover stainless steel surfaces that have not

NO OTHER WARRANTIES, VIKING MAKES NO WARRANTIES RELATING TO ITS PRODUCTS OTHER THAN AS DESCRIBED ABOVE AND DISCLAIMS ANY EXPRESS OR IMPLIED WARRANTIES OR MERCHANTABILITY OR FITNESS FOR ANY PARTICULAR PURPOSE

EXCLUSION OF CONSEQUENTIAL DAMAGES. VIKING SHALL NOT, UNDER ANY CIRCUMSTANCES, BE LIABLE TO PURCHASER, OR ANY OTHER PARTY, FOR CONSEQUENTIAL,

INCIDENTAL SPECIAL OR EXEMPLARY DAMAGES ARISING OUT OF OR RELATED TO THE SALE OR USING THE PRODUCT SOLD HEREUNDER.

INCIDENTAL SPECIAL OR EXEMPLARY DAMAGES ARISING OUT OF OR RELATED TO THE SALE OR USE OF THE PRODUCT SOLD HEREUNDER.

INCIDENTAL SPECIAL OR EXEMPLARY DAMAGES ARISING OUT OF OR RELATED TO THE SALE OR USING THE PRODUCT SOLD HEREUNDER.

INCIDENTAL SPECIAL OR EXEMPLARY DAMAGES ARISING OUT OF OR RELATED TO THE SALE OR USE OF USING THE PRODUCT SOLD HEREUNDER.

INCIDENTAL SPECIAL OR EXEMPLARY DAMAGES ARISING OUT OF OR RELATED TO THE SALE OF USING THE PRODUCT SOLD HEREUNDER.

INCIDENTAL SPECIAL OR EXEMPLARY DAMAGES ARISING OUT OF OR RELATED TO THE SALE OF USING THE PRODUCT SOLD HEREUNDER.

INCIDENTAL SPECIAL OR EXEMPLARY DAMAGES ARISING OUT OF OR RELATED TO THE SALE OF USING THE PRODUCT SOLD HEREUNDER.

INCIDENTAL SPECIAL OR EXEMPLARY DAMAGES ARISING OUT OF OR RELATED TO THE SALE OF USING THE PRODUCT SOLD HEREUNDER.

INCIDENTAL SPECIAL OR EXEMPLARY DAMAGES ARISING OUT OF OR RELATED TO THE SALE OF USING THE PRODUCT SOLD HEREUNDER.

INCIDENTAL SPECIAL OR EXEMPLARY DAMAGES ARISING OUT OF OR RELATED TO THE SALE OF USING THE PRODUCT SOLD HEREUNDER.

INCIDENTAL SPECIAL OR EXEMPLARY DAMAGES ARISING OUT OF OR RELATED TO THE SALE OF USING THE PRODUCT SOLD HEREUNDER.

INCIDENTAL SPECIAL OR EXEMPLARY DAMAGES ARISING OUT OF THE PRODUCT SOLD HEREUNDER.

INCIDENTAL SPECIAL OR EXEMPLARY DAMAGES ARISING OUT OF THE PRODUCT SOLD HEREUNDER.

INCIDENTAL SPECIAL OR EXEMPLARY DAMAGES ARISING OUT OF THE PRODUCT SOLD HEREUNDER.

INCIDENTAL SPECIAL DAMAGES ARISING OUT OF THE PRODUCT SOLD HEREUNDER.

INCIDENTAL SPECIAL DAMAGES ARISING OUT OF THE PRODUCT SOLD HEREUNDER.

INCIDENTAL SPECIAL DAMAGES ARISING OUT OF THE PRODUCT SOLD HEREUNDER.

INCIDENTAL SPECIAL DAMAGES ARISING OUT OF THE PRODUCT SOLD HEREUNDER.

INCIDENTAL SPECIAL DAMAGES ARISING OUT OF THE PRODUCT SOLD HEREUNDER.

INCIDENTAL SPECIAL DAMAGES ARISING OUT OF THE PRODUCT SOLD HEREUNDER.

INCIDENTAL SPECIAL DAMAGES ARISING OUT OF THE PRODUCT SOLD HEREUNDER.

INCIDENTAL SP THE EXCLUSIVE REMEDY AND ANY LIABILITY OF VIKING SHALL BE SO LIMITED.

IT IS EXPRESSLY UNDERSTOOD AND AGREED THAT EACH AND EVERY PROVISION OF THIS AGREEMENT WHICH PROVIDES FOR DISCLAIMER OF WARRANTIES, EXCLUSION OF CONSEQUENTIAL DAMAGES, AND EXCLUSIVE REMEDY AND LIMITATION OF LIABILITY, ARE SEVERABLE FROM ANY OTHER PROVISION AND EACH PROVISION IS A SEPARABLE AND INDEPENDENT ELEMENT OF RISK ALLOCATION AND IS INTENDED TO BE ENFORCED AS SUCH.

Product Support: (715) 386-8666

Due to the dynamic nature of the product design, the information contained in this document is subject to change without notice. Viking Electronics, and its affiliates and/or subsidiaries assume no responsibility for errors and omissions contained in this information. Revisions of this document or new editions of it may be issued to incorporate such changes.

4

Printed in the U.S.A. **DOD 491** 7F302910 Rev A